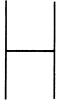
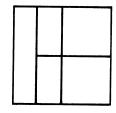
## Pattern Search \*

DIRECTIONS: Circle any figure that contains the letter on the left. Remember, there may be extra lines. The letter must be the same size as the one on the left. Trace over the letter to make sure you are right.

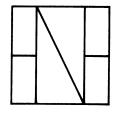
1.



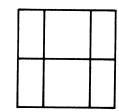
a.



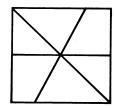
b.



C.



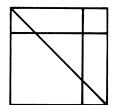
d.



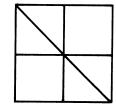
2.



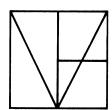
a.



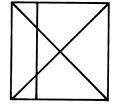
b.



C.



d.



<sup>\*</sup> For more activities like this, please see our Building Thinking Skills® series.

## **Word Matrix**

**DIRECTIONS:** Fill in the boxes of each column with words belonging to that group. Words in each row must all begin with the same letter. Some of the boxes are filled in to help you get started.

FIRST LETTER	PERSON	ANIMAL	VEHICLE
A		<b>Aa</b> rdvark	
В			
C	Clown		
Т			
W			Wagon