


## THINKER DOODLES™\*



1. Look at each face above, then find its unfinished picture below. Use a pencil to draw in all the missing parts.



2. Draw an exact copy of the face with two black ears in the square below.



\*For more activities like this, please see our *Thinker Doodles* ™ series.